

# RoHS (F

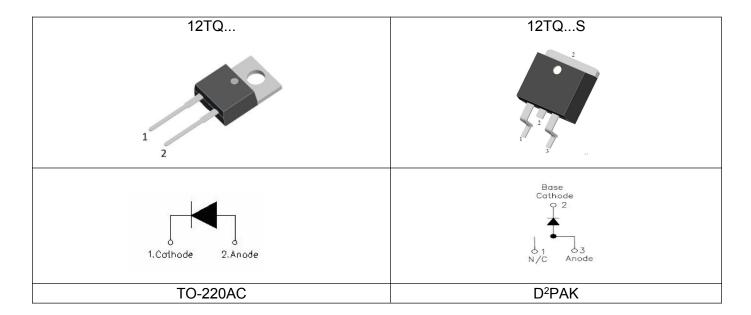
# 12TQ080/S 12TQ100/S SCHOTTKY RECTIFIER

#### **Features**

- 175℃ T<sub>J</sub> operation
- High purity, high temperature epoxy encapsulation for enhanced mechanical strength and moisture resistance
- Low forward voltage drop
- High frequency operation
- Guard ring for enhanced ruggedness and long term reliability
- This is a Pb Free Device
- All SMC parts are traceable to the wafer lot
- Additional testing can be offered upon request

# **Applications**

- Switching power supply
- · Redundant power subsystems
- Converters
- Free-Wheeling diodes
- Reverse battery protection



# **Maximum Ratings:**

Characteristics	Symbol	Condition		Max.	Units
Peak Repetitive Reverse Voltage Working Peak Reverse Voltage	$V_{RRM}$		80	12TQ080	\ \ \
DC Blocking Voltage	$egin{array}{c} egin{array}{c} \egin{array}{c} \egin{array}{c} \egin{array}{c} \egin{array}$	-	100	12TQ100	]
Average Rectified Forward Current	I <sub>F (AV)</sub>	50% duty cycle @Tc=116°C, rectangular wave form		15	Α
Peak One Cycle Non-Repetitive Surge Current	I <sub>FSM</sub>	8.3ms, Half Sine pulse	276		А

- China Germany Korea Singapore United States
  - http://www.smc-diodes.com sales@ smc-diodes.com •







# **Electrical Characteristics:**

Characteristics	Symbol	Condition	Тур.	Max.	Units
Forward Voltage Drop*	V <sub>F1</sub>	@ 15A, Pulse, T <sub>J</sub> = 25 °C	0.76	0.84	V
	V <sub>F2</sub>	@ 15A, Pulse, T <sub>J</sub> = 125 °C	0.56	0.68	V
Reverse Current *	I <sub>R1</sub>	$@V_R = \text{rated } V_R$ $T_J = 25 \ ^{\circ}C$	0.003	0.55	mA
	I <sub>R2</sub>	$@V_R = \text{rated } V_R$ $T_J = 125 ^{\circ}C$	0.02	7	mA
Junction Capacitance	Ст	$@V_R = 5V, T_C = 25 \degree C$ $f_{SIG} = 1MHz$	400	500	pF
Series Inductance	Ls	Measured lead to lead 5 mm from package body	8.0	-	nH
Voltage Rate of Change	dv/dt	-	-	10,000	V/µs

 $<sup>^*</sup>$  Pulse width < 300  $\mu$ s, duty cycle < 2%

# **Thermal-Mechanical Specifications:**

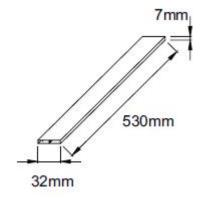
Characteristics	Symbol	Condition	Specification	Units
Junction Temperature	TJ	-	-55 to +175	°C
Storage Temperature	T <sub>stg</sub>	-	-55 to +175	°C
Typical Thermal Resistance Junction to Case	R <sub>θ</sub> JC	DC operation	2.0	°C/W
Typical Thermal Resistance Case to Heat Sink	R <sub>θCS</sub>	Mounting surface, smooth and greased(only for TO-220)	0.50	°C/W
Case Style	TO-220AC D <sup>2</sup> PAK			

# **Tube Specification**

Device	Package	Weight	Shipping
12TQ	TO-220AC	1.8g	50pcs / tube
12TQS	D² PAK	1.85g	800pcs / reel

For information on tape and reel specifications, including part orientation and tape sizes, please refer to our tape and reel packaging specification.

# **Tube Specification(TO-220AC)**



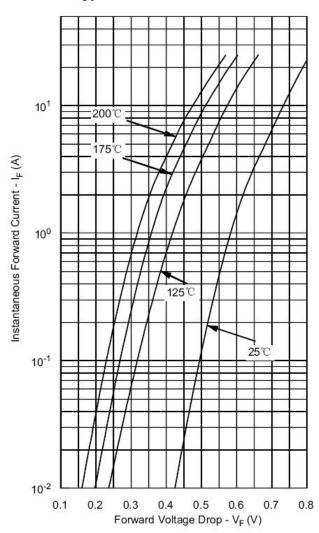




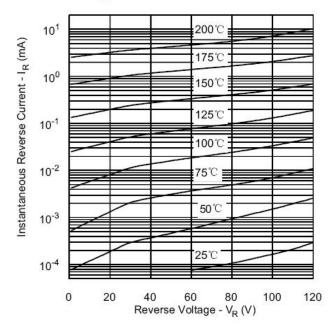


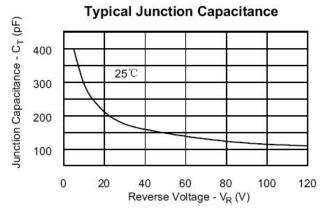
# **Ratings and Characteristics Curves**

#### **Typical Forward Characteristics**



#### **Typical Reverse Characteristics**



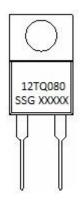


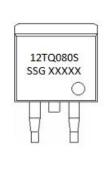






# **Marking Diagram**





#### Where XXXXX is YYWWL

= Forward Current (12A) 12 TQ

= Device Type = Reverse Voltage (80/100V) 80/100

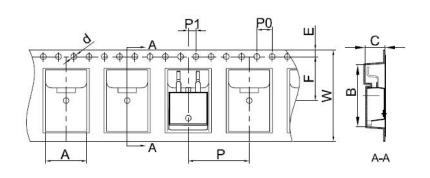
S = Package type

SSG = SSG = Year ΥY = Week  $\mathsf{WW}$ = Lot Number

Cautions: Molding resin

Epoxy resin UL:94V-0

# Carrier Tape Specification D<sup>2</sup>PAK



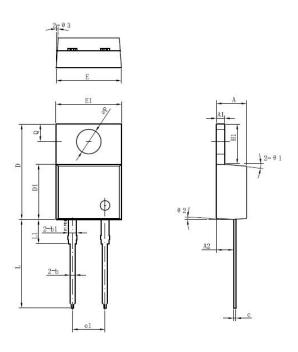
Symbol	Millimeters			
Symbol	Min.	Max.		
А	10.70	10.90		
В	16.03	16.23		
С	5.11	5.31		
d	1.45	1.65		
E	1.65	1.85		
F	11.40	11.60		
P0	3.90	4.10		
Р	15.90	16.10		
P1	1.90	2.10		
W	23.90	24.30		





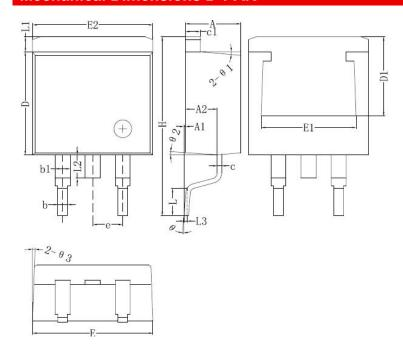


# **Mechanical Dimensions TO-220AC**



Symbol	Dimensions in millimeters			
	Min.	Typical	Max.	
Α	4.47	4.70	4.85	
A1	1.17	1.27	1.37	
A2	2.52	2.69	2.89	
b	0.71	0.81	0.96	
b1	1.17	1.27	1.37	
С	0.31	0.38	0.61	
D	14.64	14.94	15.24	
D1	8.50	8.07	8.90	
E	10.01	10.16	10.31	
E1	9.98	10.18	10.38	
e1	4.98	5.08	5.18	
H1	6.04	6.24	6.44	
L	13.00	13.86	14.08	
L1	3.56	3.80	3.96	
ФР	3.74	3.84	4.04	
Q	2.54	2.74	2.94	
Θ1		5°		
Θ2		4°		
Θ3		4°		

# Mechanical Dimensions D<sup>2</sup>PAK



Symbol	Millimeters			
	Min.	Typical	Max.	
Α	4.47	4.70	4.85	
<b>A</b> 1	0	0.10	0.25	
A2	2.59	2.69	2.89	
b	0.71	0.81	0.96	
b1	1.17	1.27	1.37	
С	0.31	0.38	0.61	
c1	1.17	1.27	1.37	
D	8.50	8.70	8.90	
D1	6.40			
E	10.01	10.16	10.31	
E1	7.6			
E2	9.98	10.08	10.31	
е		2.54		
Н	14.6	15.1	15.6	
L	2.00	2.30	2.74	
L1	1.12	1.27	1.42	
L2	1.30		2.20	
L3		0.25BSC		
е	0	-	8°	
e1		5°		
e2		4°		
e3		4°		

- China Germany Korea Singapore United States
  - http://www.smc-diodes.com sales@ smc-diodes.com •







#### DISCLAIMER:

- 1- The information given herein, including the specifications and dimensions, is subject to change without prior notice to improve product characteristics. Before ordering, purchasers are advised to contact the SMC Sangdest Microelectronics (Nanjing) Co., Ltd sales department for the latest version of the datasheet(s).
- 2- In cases where extremely high reliability is required (such as use in nuclear power control, aerospace and aviation, traffic equipment, medical equipment, and safety equipment), safety should be ensured by using semiconductor devices that feature assured safety or by means of users' fail-safe precautions or other arrangement.
- 3- In no event shall SMC Sangdest Microelectronics (Nanjing) Co., Ltd be liable for any damages that may result from an accident or any other cause during operation of the user's units according to the datasheet(s). SMC Sangdest Microelectronics (Nanjing) Co., Ltd assumes no responsibility for any intellectual property claims or any other problems that may result from applications of information, products or circuits described in the datasheets.
- 4- In no event shall SMC Sangdest Microelectronics (Nanjing) Co., Ltd be liable for any failure in a semiconductor device or any secondary damage resulting from use at a value exceeding the absolute maximum rating.
- 5- No license is granted by the datasheet(s) under any patents or other rights of any third party or SMC Sangdest Microelectronics (Nanjing) Co., Ltd.
- 6- The datasheet(s) may not be reproduced or duplicated, in any form, in whole or part, without the expressed written permission of SMC Sangdest Microelectronics (Nanjing) Co., Ltd.
- 7- The products (technologies) described in the datasheet(s) are not to be provided to any party whose purpose in their application will hinder maintenance of international peace and safety nor are they to be applied to that purpose by their direct purchasers or any third party. When exporting these products (technologies), the necessary procedures are to be taken in accordance with related laws and regulations..